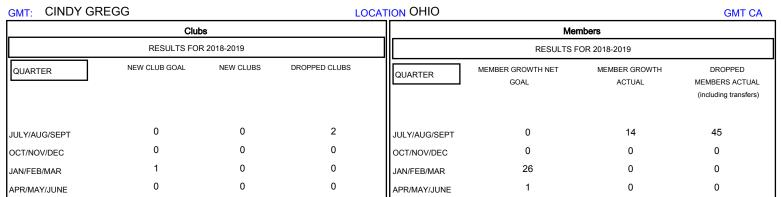
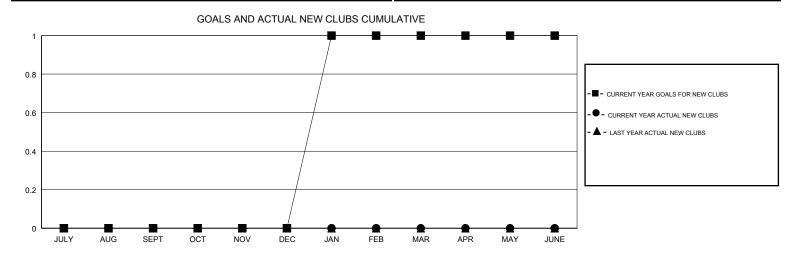


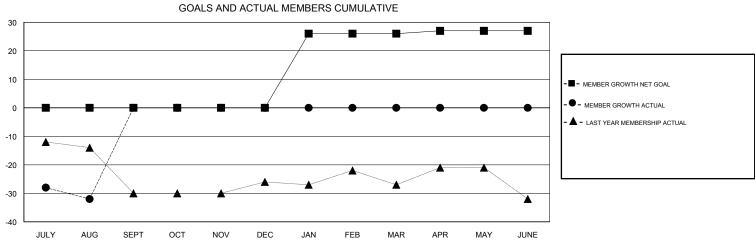
## MONTHLY MEMBERSHIP PROGRESS REPORT

## District 13 OH4

Results as of: 08/31/2018







DROPPED CLUBS: 2  DROPPED MEMBERS		9 CLUBS OF 60 ADDED 1 OR MORE NEW MEMBERS	GENDER DISTRIBUTION  MALE 1,072 (67.63%)  FEMALE 513 (32.37%)  Women Percentage Fiscal Year Goal: 17%		
DECEASED	5	CLICK HERE FOR CUMULATIVE  MEMBERSHIP DATA	TOTAL FAMILY UNIT MEMBERS 2		266
CLUB CANCELLED	0		FAMILY MEMBERS PAYING HALF 13		136
OTHER	40				130
TOTAL	45				